

heaters | sensors | controllers



# AN INNOVATIVE ALTERNATIVE TO INDUSTRY STANDARDS



### TOTAL ENGINEERED PACKAGE

The DIN-A-MITE<sup>®</sup> family of power controllers from Watlow<sup>®</sup> includes SCR control, heat sink,

wiring and a touch-safe exterior all in one package. By designing the DIN-A-MITE as a total unit, we've eliminated the need to prep wires for terminals, find the heat sink for rated amperage and determine adequate terminations. Watlow's DIN-A-MITE is a complete package you can install and forget — everything is already done for you. In this one package, you'll get:

- Simplicity; easy, fast installation
- Minimal preparation time
- No component selection you won't have to buy separate parts and worry if they will work
- Minimal engineering involved you get a complete package, a finished product
- Safety with a touch-safe exterior
- A more compact product than other solid state alternatives for space and cost savings
- A good replacement for mercury displacement relay (MDR)

# EASY, FAST INSTALLATION

Since all components are selected and assembled for you, installation is simple and easy, saving time and money. All you have to do is strip wires and connect. You've never installed a power controller easier, or faster.

- No drill and tap necessary
- Back panel or DIN-rail mounted
- Simple, safe wiring
- Similar footprint as MDRs for fast, efficient retrofits





# SAFE TO HANDLE

The DIN-A-MITE's touch-safe exterior protects hands from electric shock. It's completely safe to handle.

AGENCY APPROVED
• UL® 508 listed
<ul> <li>C-UL<sup>®</sup> approved</li> </ul>
• 3-year warranty
• CE

 $\mathrm{UL}^{\otimes}$  and C-UL  $^{\otimes}$  are registered trademarks of Underwriter's Laboratories Inc.



# EXTEND THE LIFE OF YOUR HEATERS

## ACHIEVE OPTIMUM **CONTROL WITH ZERO CROSS SWITCHING**

Zero cross switching extends life of the power controller and heater by

switching fast, and providing more accurate control of both the heater element and the process. With this improved control, you'll also see an increase in parts produced and less scrap, for improved productivity and efficiency.

- · Accurate control
- Improve productivity

# **PROTECTION FOR YOUR SYSTEM**

Zero cross switching produces minimal RFI (radio frequency interference) to help prevent electrical noise that could

possibly

interfere with other equipment in your system. This added protection for your entire thermal system provides



you with less total system downtime and less maintenance for your system.

- · Eliminate downtime
- Reduce system maintenance

# **RUGGED, BACK-TO BACK** SCR DESIGN ENSURES LONG TERM RELIABILITY

The DIN-A-MITE meets high current application requirements, tolerates



spikes and dissipates less power. When used properly, the **DIN-A-MITE** outlasts any other type of switch. There's no limit on the number of cycles the DIN-A-MITE can handle.

# **REDUCE WEAR ON THERMAL SYSTEM**

With optional variable time base switching, the DIN-A-MITE output automatically adjusts cycle time to

meet the demands of the system. You'll see benefits such as:

- Less power required by the thermal system
- Heater output equal to need



# SYSTEM FAILURE PREVENTION

A proven high current connection scheme ensures optimum electrical connection to prevent heat buildup, which could lead to system failure.

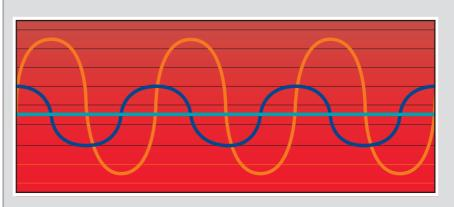
To ensure overall reliability and reduce fear of hot spots, we've eliminated



wires and fasteners which could possibly break down and loosen, as with other power controllers.

- Prevent heat buildup
- · Improve reliability

# SET POINT DEVIATION CAUSED BY SWITCH TYPE



- Mechanical contactors suffer wide temperature deviations due to long cycle time.
- MDRs can be switched faster than contactors, but still deviate considerably from set point.
- DIN-A-MITEs eliminate deviation, providing optimum control and long heater life.

Heaters switched using mechanical contactors suffer wide deviations due to long cycle times-typically 30 seconds-needed to preserve life. Control is poor, heat is wasted, and excessive expansion and contraction of the heating elements shortens heater life. MDRs can be switched faster than contactors and will hold the heater closer to set point, but still suffer deviations.

Fastest of all are solid state devices such as the DIN-A-MITE configured with variable time base. Switching as fast as three ac wave cycles (less than 0.1 seconds), set point deviation is virtually eliminated, giving the finest control, lowest power consumption, and longest element life.

# EASY AS A, B, C OR D, WATLOW HAS A DIN-A-MITE FOR YOUR APPLICATION

# **OVENS AND FURNACES**

In a coatings application, the customer needed to rebuild an oven to improve heater life and temperature control, plus reduce electrical noise. They needed a product that would fit in the existing cabinet to avoid the costs involved with increasing the size of the cabinet. The customer replaced all of the 100 amp mechanical contactors with Watlow's 100 amp DIN-A-MITE SCR power controllers. This customer was able to use the existing control panel and mount the DIN-A-MITE controllers in less space than the mechanical contactors. Additionally, the **DIN-A-MITEs** provided on-board current transformers as well as built-in semiconductor fusing. These controllers improved heater life and process temperature control while reducing electrical noise with zero cross firing.

# SEMICONDUCTOR

Watlow knows the importance of controlling temperature in the semiconductor manufacturing process. Even the slightest variation can cause damage to expensive ingots and chips. Watlows variable time base DIN-A-MITE controllers help to maintain process set point without any overshoot or droop variations in temperature, ensuring a quality process. The small size of the DIN-A-MITE means the size of clean room control panels will be minimal, thus saving money.

- Saves valuable space to increase
   flexibility in semiconductor processing
- Minimal RFI to ensure long life of the heaters and other system equipment.

# **PLASTICS**

In plastics processing, Watlow's DIN-A-MITE is an ideal replacement for MDRs in injection molding, extrusion, blown film extrusion and blow molding systems. You'll get better control of the heater and the process, more accurate temperatures, a more consistent product, less rejects and reduced downtime.

A plastics manufacturer used MDRs in their equipment, but wanted longer heater life that relays could not provide. They were also encountering some trouble with machines occasionally shutting down. Watlow recommended three-phase, two leg DIN-A-MITE controllers to replace the MDRs. The DIN-A-MITEs fit in the same footprint as the relays, so there was no need to reconfigure the machine to accept the new controllers. The **DIN-A-MITEs also eliminated electrical** noise and prevented machine stoppages, therefore reducing downtime.



## DIN-A-MITE FAMILY APPLICATIONS:

- Food Equipment
- Life science/medical
- Ovens/Furnaces
- Packaging
- Petroleum/Chemical
- Plastics
- Semiconductor
- Wave Solder and Reflow





# **Power Switching Devices**

# **DIN-A-MITE®** A

The DIN-A-MITE<sup>®</sup> A power controller provides a low-cost, highly compact and versatile solid state option for controlling electric heat. This controller is designed and manufactured with the quality features expected from Watlow. DIN-rail and panel mounting is standard on every controller. There is no need to worry about mercury, the DIN-A-MITE controller is mercury free.

Features include single-phase zero cross switching up to 25 amperes at 600VAC (see rating curve). A unique integrated design removes the guesswork associated with selecting a proper heat sink and adequate terminations for the application.

Variable time-base, 4-20mA process control and VAC/VDC input contactor versions are available. All options are model number dependent and factory configurable. This power controller also includes 200KA short circuit current rating (SCCR) tested up to 480VAC to minimize damage in the event of a short circuit when used with required fusing.



#### **Features and Benefits**

#### 200KA SCCR with proper fusing

· Minimizes damage in the event of a short circuit

#### **DIN-rail and panel mounting**

• Provides versatility and quick, low-cost installation

#### Compact size

• Reduces panel space and cost

#### **Touch-safe terminals**

• Increases safety for installer and user

#### **Mercury free**

Assures environmental safety

#### Faster switching with solid state

• Saves energy and extends heater life

#### UL® 508 listed, C-UL® and CE with filter

• Meets applications requiring agency approval

#### Back-to-back SCR design

• Ensures a rugged design

# **Power Switching Devices**

# **DIN-A-MITE A**

#### **Specifications**

#### **Operator Interface**

- Control input
- Input indication LED

#### Amperage

- Single phase, see the output rating curve
- Max. I<sup>2</sup>t for fusing: 4000A<sup>2</sup>sec
- Latching current: 200mA min.
- Holding current: 100mA min.
- Power dissipation is 1.2 watts per ampere switched
- 200KA SCCR, Type 1 and 2 approved with the recommended fusing; see user manual.

#### Line Voltage

- 24 to 660VAC model number dependent; see ordering information
- Off-state leakage: 1mA at 77°F (25°C) max.
- 50/60Hz independent

#### **Control Mode, Zero Cross**

- Control option C: VDC input, contactor output
- Control option K: VAC input, contactor output
- To increase service life on contactor models, the cycle time should be less than three seconds
- Control option F: 4 to 20mA DC input, variable time-base control output (3 cycles on, 3 cycles off at 50% power)

#### **Control Input**

- AC contactor: 24VAC ±10%, 120VAC +10/-25%, 240VAC +10/-25% @ 25mA max.
- DC Contactor: 4.5 to 32VDC: max. current @ 4.5 VDC is 8mA
- Loop powered linear current 4 to 20mA DC: loop-powered, control option F0 only (requires current source with 6.2VDC available, no more than three DIN-A-MITE inputs can be connected in series)

#### **Agency Approvals**

- CE with proper filter: 204/108/EC Electromagnetic Compatibility Directive EN 61326-1: Industrial Immunity Class A Emissions 2006/95/EC Low Voltage Directive EN 50178 Safety Requirements Installation category III, pollution degree 2
- Compuse UL® 508 listed and C-UL® File E73741

#### **Control Input Terminals**

• Compression: will accept 24 to 16 AWG (0.2 to 1.5 mm<sup>2</sup>) wire

#### Line and Load Terminals

 Compression: will accept 18 to 8 AWG (0.8 to 8.4 mm<sup>2</sup>) wire

#### **Operating Environment**

- -4 to 176°F (-20 to 80°C); see the output rating curve chart for your application
- 0 to 90% RH (relative humidity), non-condensing
- Insulation tested to 3,000 meters
- Units are suitable for "Pollution degree 2"

#### Mounting

Options include DIN-rail or standard back panel mounting

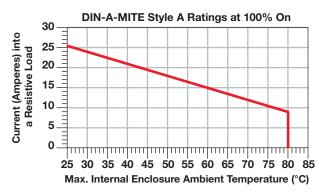
- DIN EN 50022, 35 mm by 7.5 mm
- Mount cooling fins vertically

#### Dimensions

- 3.7 in. (94 mm) high x 2.0 in. (50 mm) wide x 3.9 in. (98 mm) deep
- Weight: 0.71 lb (0.32kg)

#### Specifications are subject to change without notice.

### **Output Rating Curve**

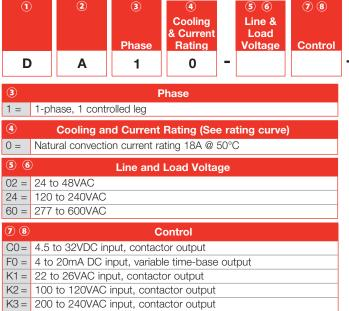


# **Power Switching Devices**

# **DIN-A-MITE A**

#### **Ordering Information**

Part Number



	9	10	11 12	
		User Manual	Custom Options	
-	0			

10	User Manual	
0 =	English	
1 =	German	
2 =	Spanish	
3 =	French	
1 Custom Options		

00 = Standard part

XX = Any letter or number, custom options, labeling, etc.

# **Recommended Fuses and Fuse Holders**

#### **Semiconductor Fuses and Holders**

Part Number	Description
17-8025	25A fuse
17-5110	10-25A holder

#### **DFJ Combination Fuses and Holders**

Part Number	Description
0808-0325-0020	20A fuse
0808-0325-0030	30A fuse
0808-0326-1530	15-30A holder